Recyclable materials recovery after biological treatment of the residual fraction: quality improvement and contribution to landfill diversion targets

Sergio Scotti

Ecodeco S.r.I. Loc. Cassinazza di Baselica 27010 Giussago (PV) Italy

Abstract

Even in districts where source separated collections are implemented, a Residual Fraction remains. This fraction can be treated in MBT (Mechanical Biological Treatment) Plants that, other than stabilising biologically the waste, can produce a fuel and other recyclable fractions. Further materials recovery for recycling purpose is possible: the critical point is the quality of the materials that should be recycled.

Results of experimental and industrial experiences of simple materials recovery techniques applied to residual waste in different plants where the residual fraction has been submitted to aerobic biodrying process are presented.

Keywords

MBT, Biodrying, recycling, residual fraction

1 Introduction

A simplified schema of Municipal Solid Waste Management shows that the usual disposal systems for the Residual Fraction, the waste that remains after the source separated collection, are: landfill; Waste to Energy (WTE) plant; co-combustion in cement factory or electrical power plant.

For each solution a pre treatment in Mechanical Biological (MBT) Plants could be useful in order to further decrease the residual biological activity, to produce a combustible of constant characteristics and to allow a better selection of recyclable fractions. The landfill disposal modalities must comply with 1999/31/CE directive (landfill directive) requiring a progressive reduction of the biodegradable waste to be disposed. At the same time it is important to avoid that potentially recyclable fractions will be conveyed in landfill. Deep evaluation of each recycling process is need to be sure to get real benefits (first of all for the environment). The critical point is the quality of the extracted fraction to be recycled: the quality requirements for a good acceptability are, in many cases, difficult to fulfil or fulfilling with complicated processes making the project unfruitful.

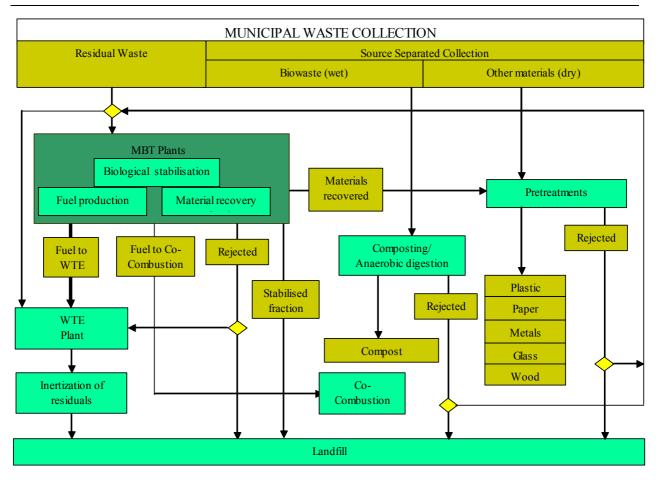


Figure 1 Simplified schema of Municipal Solid Waste management system

Results of experimental and industrial experiences of simple materials recovery techniques applied to residual waste in different plants where the residual fraction has been submitted to aerobic biodrying process are presented.

2 Trials and Data Collection

Ecodeco Group built in Europe 10 MBT biodrying-based plant (year 2008) treating more than 1.000.000 t/y of Municipal Solid Waste (MSW) and producing more than 250.000 t/y of Refuse Derived Fuel (RDF). In this kind of plant the waste is dried by forced ventilation that increases bacterial activity, i.e. the temperature, producing an evaporation of water. The process stops when low moisture content does not allow the sustainability of bacterial activity.

Data for this study were collected in two different ways.

In the first, historical data from "in operations plants" producing RDF, Ferrous material, Non Ferrous Material and Grits (Namely U.K. plants of London and Dumfries in Scotland, where grits are collected) are retrieved (ECODECO 2008).

In the second, because no plants are equipped with devices able to separate plastics and paper, a pilot plant where simple mechanical selections (screening, air separations) connected with optical scanner separation (NIR IR OPTICAL Scanner) was prepared.

This machine was placed in the plant of Cavaglià (Biella district, Piemonte Region) and the biodried material has been tested in it. The experimental trials were performed in 2008.

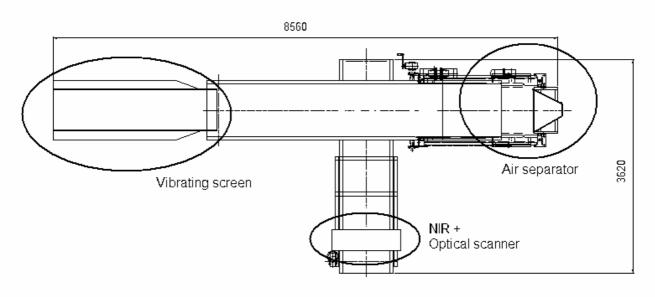


Figure 2 Layout of the Pilot Plant

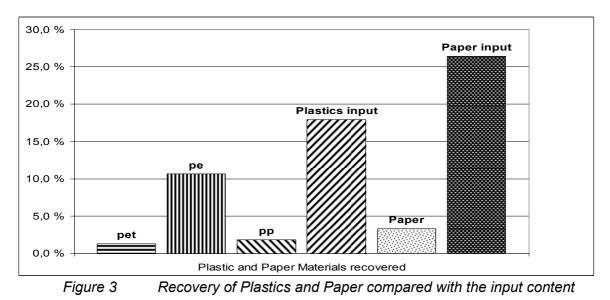
The input data of Cavaglià plant were analysed on the basis of the official Piemonte source separated collection data (REGIONE PIEMONTE 2008) and local evaluation of MSW composition.

| Source Separated Collection Rate 45,3 % | | |
|---|---------|----------------|
| Residual Fraction | | F raction |
| C om position | | Interception** |
| o rg an ic | 25,9 % | 33,4 % |
| g re en | 3,0 % | 73,2 % |
| p la s tic | 17,9 % | 22,3 % |
| paper | 26,4 % | 46,9 % |
| wood | 1,5 % | 81,8 % |
| textiles | 4,4 % | 9,4 % |
| glass | 5,5 % | 63,9 % |
| m etals | 3,4 % | 37,8 % |
| o the r* | 12,0 % | 7,0 % |
| TOTAL | 100,0 % | |
| Residual Fraction | | |
| c h a ra cteristic s | | |
| M oisture | | 33,0 % |
| | | 65,0 % |
| N C V * * * * | | 11.726 kJ/kg |
| * in erts, leather, battery, sanitary to wels | | |
| ** referred to the sum of Residual Waste and | | |
| source separated waste | | |
| *** Bio de grad ab le Municipal Waste | | |
| ****Net Calorific Value | | |

Table 1 Composition and source sep. collection data

The biodried material that represents the input to the above described pilot plant is the biodried material where plastic and paper content aren't changed because only organic content and moisture are decreased. The averaged weight loss (due to water evaporated and organic material converted in CO_2) was 28% of the input weight.

Comparative results of input-output data coming from these trials are presented in the following. All data are referred to the content in input MSW to MTB plant (before the biodrying process). Three types of plastics (pet=polyethylene terephthalate, pe=polyethylene, pp=polypropylene) were selected in output.



The historical data based upon 2008 average input/output materials coming from U.K. plants are shown in the following.

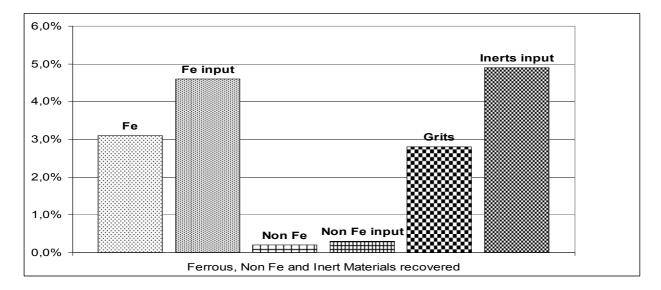


Figure 4 Recovery of Fe, non Fe, Grits compared with the input content

3 Discussion

It has to be outlined that the pilot plant was set in order to maintain purity standards for the materials recovered that allow them to be accepted by the recycling industries.

The same quality for recycling was reached in U.K. plants.

Based upon the above presented data, some scenarios can be analyzed.

In the following table a comparison between a plant oriented only to produce RDF for Cement industry and one modified in a way that recyclable materials are diverted is presented.

| Input data | | Scenarios | | | |
|---|-------|------------------------|------------------|------------------------------|---------------|
| Recovery Rate | | Only RDF production | | RDF and material recovery | |
| Paper | 12,5% | Output Fraction | | Output Fraction | |
| Plastics | 76,5% | | | Plastics recovered | 13,7 % |
| Fe | 67,4% | | | Paper recovered | 3,3 % |
| Non Fe | 66,7% | | | Metals recovered | 2,3 % |
| Inerts | 57,1% | | | Inert recovered | 3,1 % |
| Aer. Treat.Weight Loss** | 28% | <20 mm rejected | 12,0% | <20 mm rejected | 12,0% |
| | | >20 mm rejected | 21,3% | >20 mm rejected | 15,4% |
| | | RDF High Quality | 38,7 % | RDF Low Quality | 22,1 % |
| | | | | | |
| | | Characteristics of RDF | | Characteristics of RDF | |
| | | RDF NCV | 17372 kJ/kg | RDF NCV | 12732 kJ/kg |
| | | RDF Ash | | RDF Ash | 17,0 % |
| ** Weight difference betwork organic fraction degradat | | d oputput waste to/fi | rom aerobic trea | atment due to water ev | aporation and |

| Table 2 | Comparison between | only RDF production | and RDF plus Recycling sc | enarios |
|---------|--------------------|---------------------|---------------------------|---------|
|---------|--------------------|---------------------|---------------------------|---------|

The composition for the input waste are those of Cavaglià plant and the recovery rates are the same as found with the pilot plant and recorded data from U.K. plants.

A more detailed analysis using well know tools (like LCA methods) have to be made on specific cases. From a general point of view, the literature is in agreement in considering favourable the recycling option (WRAP 2006); LCA study on RDF production and utilisation in cement plants showed positive results too (SCOTTLET AL, 2008). A simulation of process from residual fraction with high rate of source separated collection (Treviso district, Veneto Region), is shown in the following (CONSORZIO PRIULA 2008)

| Source Separated Collection Rate | 70.0% | Weight Loss | 17,6 % |
|---|---------|------------------|--------|
| Residual Fraction | 70,070 | | 17,070 |
| Composition | | Expected output* | |
| Glass | 1,6 % | RDF | 11,4 % |
| Plastics | 58,0 % | <20 mm Rejected | 9,3 % |
| Metals | 1,6 % | >20 mm Rejected | 16,6 % |
| Non Combustibles | 0,7 % | Fe | 0,7 % |
| Paper | 29,9 % | Paper | 3,7 % |
| BMW** | 8,2 % | Non Fe | 0,1 % |
| TOTAL | 100,0 % | | 40,6 % |
| Moisture | 24,8 % | | |
| *set up for paper and plastics recovery enhanced **BMW=Biodegradable Municipal Waste | | | |

 Table 3
 Expected output in a district with high rate of source separated collection.

The simulation has been done using a trivial mathematical model derived from trials above described and completed with weight loss trials on samples of this kind of waste. The difference between this simulation and the above data in table 2 is that here the inert recycling fraction has not been considered.

A more detailed economical analysis is not easy without focusing on a specific case due to the large spread of the recycling materials value and rejected disposal cost.

An important feature of this kind of process must be the flexibility allowing the plant to modify the quantities between RDF and Recycling fractions depending on markets requests; and this is possible because the plastic-paper recycled fractions are mixed in RDF stream before the optical scanners separation.

At the end, attention has to be paid at the chlorine content of RDF due to the PVC fraction. As usual PVC materials can be selected by NIR IR scanners devices.

4 Conclusion

Data show that the residual fraction contains materials that can be recycled.

The combined utilisation of biological treatment, recycling techniques and RDF production is a useful option to fulfil landfill directive and recycling targets.

Flexibility is an essential feature to ensure the real disposal of all the end products coming from MBT plants.

Further development of this research is the modification of an "in operation" industrial plant to make it able to collect recycling fractions and analyze data over one year period. This further step will give basic data to evaluate in detail operational costs and I/O parameters for LCA study.

5 Literature

| Ecodeco. | 2008 | Internal Data Report See http://ecodeco.it |
|-------------------------------------|------|---|
| Regione Piemonte | 2008 | Indagine sui Rifiuti Urbani. See: http://extranet.regione.piemonte.it/ambiente/rifiuti/urbani.htm |
| WRAP | 2006 | Environmental benefit of re cycling-full report-WRAP 2006 see: http://wrap.co.uk/applications/pubblications.htm |
| Scotti S., Barone F., Minetti C. | 2008 | Integrated system of RDF production and cement factory utilisation: environmental analysis of an industrial example. Second International Symposium on Energy from Biomass and Waste- Venice 17-20 November 2008 |
| Consorzio Priula | 2008 | Preliminary report on Waste Composition and Source Sepa- rated Collection Rate. See http://consorziopriula.it |

Author's address:

Dr. Sergio Scotti Ecodeco S.r.I. Loc. Gerbido 13881 Cavaglià (Bi) ITALY Telefon +39 0161 9690 535 e-mail s.scotti@ecodeco.it Website: www.ecodeco.it